

# HE693THM884/888 High Resolution Thermocouple Module

Thermocouple Module Product Specifications and Installation

#### 1 DESCRIPTION

The Horner APG High Resolution Thermocouple Input Module allows thermocouple temperature sensors to be directly connected to the PLC without external signal processing (transducers, transmitters, etc.). All analog and digital processing of the thermocouple signal is performed on the module. This high-resolution module (0.1°C), can report values to the PLC I/O table in 0.5°C, 0.5°F, 0.1°C, or 0.1°F increments. The module features eight thermocouple channels assigned to 8 %AI input registers. There are 16 %I Alarm Bits, one open circuit alarm and one setpoint alarm for each channel. Alarm setpoints are set for each channel through 8 %AQ registers. Open circuit alarm bits for each channel correspond to the first eight successive %I bits, and the alarm setpoints for each channel correspond to the second eight successive %I bits.

On the THM888, A feature available on Revision H or later is auto detected external AD592 cold junction compensation. This allows cold junction compensation to be accomplished in a remote isothermal terminal strip, with standard copper wire run from the remote terminal strip to the module. AD Converter on THM888 hardware has been optimized for 60Hz rejection.

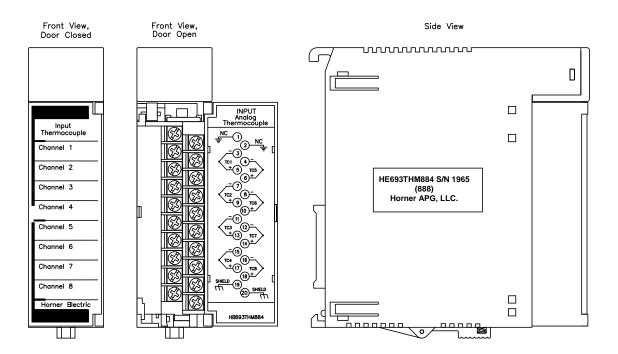


Figure 1 - HE693THM884/888 Module

## 2 SPECIFICATIONS

HE693THM884 Specifications						Accuracy Specifications		
Power Consumption	100mA @ 5VDC		I/O Points Required	8%AI, 8%AQ, 16%I	Туре	J		
Number of Channels	8		Input Impedance	>20Mohms	Rated	+ / - 1°C		
Types Supported	J, K		Maximum Sustained O/L	+/-35V	Range of Rating	-210 to +760°C		
	J: -210 to +760°c	K: -270 to +1372°C	Common Mode Rejection	>100dB	Туре	К		
Input Range (Temp.)			A/D Conversion Type	18-Bit Integrating	Rated	+ / - 1°C + / - 2°C		
			A/D Conversion Time	5 ms	Range of Rating	-100 to +1000°C -200 to +1372°C		
			Scan Rate	40 channels per second				
Resolution	0.1°C		Operating Temperature	0 to 60°C (32 to 140°F)				
Accuracy	See "Accuracy Specifications" table		Relative Humidity	5% to 95% non- condensing				

HE693THM888 Specifications									
Power Consumption		100mA @ 5VDC	I/O Points Required	8%AI, 8%AQ, 16%I					
Number of Channels		8	Input Impedance	>20Mohms					
Types Supported	J,	K, N, T, E, R, S, B,	Maximum Sustained O/L	+/-35V					
	J: -210 to +760°c	E: -270 to +1000°C	C: 0 to +2320°C	Common Mode Rejection	>100dB				
Input Range (Temp.)	K: -270 to +1372°C	R: 0 to +1768°C	X: -178 to +982.3°C	A/D Conversion Type	18-Bit Integrating				
	N: -270 to +1300°C	I S: 0 to ±1768°C: I		A/D Conversion Time	5 ms				
	T: -270 to +400°C	B: 0 to +1820°C	Scan Rate	16 channels per second					
Resolution	0.1°C			Operating Temperature	0 to 60°C (32 to 140°F)				
Accuracy		See Table Below		Relative Humidity	5% to 95% non- condensing				

Accuracy Specifications								
Type	Rated	Range of Rating	Туре	Rated	Range of Rating			
J	+ / - 1°C	-210 to +760°C	R	+ / - 1°C + / - 2°C	0°C to1300°C 1300°C to 1768°C			
К	+ / - 1°C + / - 2°C	-100 to +1000°C -200 to +1372°C	S	+ / - 1°C + / - 2°C	0°C to1300°C 1300° to 1768°C			
N	+ / - 1°C	-270 to +1300°C	В	+ / - 1°C	0 to +1820°C			
Т	+/-1°C +/-2°C	-100°C to 400°C -240°C to-100°C	С	+/-1°C +/-2°C +/-3°C	0°C to 1000°C 1000°C to 1800°C 1800°C to 2320°C			
E	+ / - 1°C + / - 2°C	-100°C to 1000°C -200°C to-100°C	Х	+ / - 1°C	-178 to +982.3°C			

### 3 CONFIGURATION

SOFTWARE CONFIGURATION									
SLOT	Catalog #: FO			FOREIGN MO	DULE				
2									
FRGN	M 1 1 TR -								
	Module ID :	3							
	%I Ref Adr :	%I 0001	Byte 1	: 00000001	Byte 9	: 00			
	%I Size :	16	Byte 2		Byte 10	: 00			
	%Q Ref Adr :	%Q0001	Byte 3	: 00	Byte 11	: 00			
	%Q Size :	·· • • • • • • • • • • • • • • • • • •	Byte 4	: 00	Byte 12	: 00			
	zAI Ref Adr:	%AĬ001	Byte 5	: 00	Byte 13	: 00			
	%AI Size :	8	Byte 6	: 00	Byte 14	: 00			
	%AQ Ref Adr:	%AQ001	Byte 7	: 00	Byte 15	: 00			
	κAQ Size :	8	Byte 8	: 00	Byte 16	: 00			
			-,		-, 10	- 00			

Figure 2 - Foreign Module Configuration

To reach this screen, select I/O Configuration (F1), move to the slot containing the module and select Other (F8), and Foreign (F3).

Configuration Parameters									
Byte 1	Byte 2	Byte 3	Byte 4	Bytes 5-12	Bytes 5-12 (THM 888)	Bytes 5-12 (THM 884)			
Smart Module	Digital Filtering	Engr. Units	Up/Downscale Break	T/C Type	T/C Type	T/C Type			
	0000- 0111 (see Chart)	00: 0.5°C		00: J	08: C	00: J			
1			00: Upscale Break	01: K	09: X	01: K			
		01: 0.5°F	ou. Opscale bleak	02: N					
				03: T					
		02: 0.1°C		04: E					
'			01: Downscale Break	05: R					
		03: 0.1°F	UT. DOWNStale Bleak	06: S					
				07: B					
				08: C					
				09: X					

The necessary parameters are %I Size, %AI Size, %AQ Size, and Bytes 1-12.

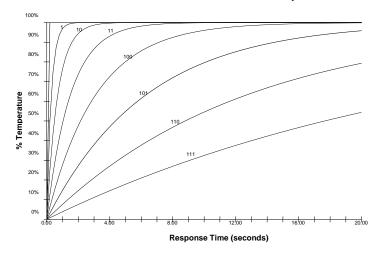


Figure 3 - Digital Filtering

The effect of digital filtering (set with Byte 2) on module response to a temperature change. (% temp change completed vs. time).

#### 4 WIRING

#### 4.1 THM 884/888 Wiring

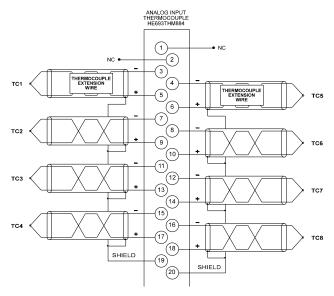


Figure 4 - THM 884/888 Wiring

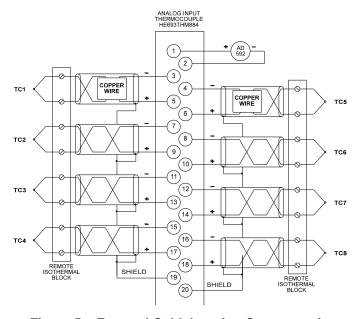


Figure 5 - External Cold Junction Compensation

The THM888 supports remote cold junction compensation. This allows the thermocouple sensors to be connected to a remote terminal strip. Standard shielded copper wiring can then be run between the remote terminal strip and the module terminal strip. The remote terminal strip must be "isothermal" in nature. It should be constructed with a built-in AD592 temperature sensor and even thermal characteristics. The module can detect the presence of an external AD592 temperature sensor and perform cold junction compensation based upon the remote sensor instead of the module's on-board AD592. Horner APG offers an isothermal remote terminal strip (HE693ISOBLK), detailed below.

### 4.3 Remote Terminal Strip (Optional)

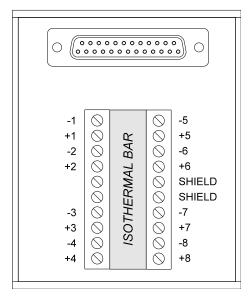


Figure 6 - Remote Terminal Strip (Isothermal Block)

Table 4 – Pinouts								
Isothermal Block Screw Terminal	Isothermal Block DB25 Pin	Module Terminal		Isothermal Block Screw Terminal	Isothermal Block DB25 Pin	Module Terminal		
TC-1	3	3		TC-5	7	4		
TC+1	16	5		TC+5	20	6		
TC-2	4	7		TC-6	8	8		
TC+2	17	9		TC+6	21	10		
NC	1	2		SHIELD	25	19		
NC	14	1		SHIELD	13	20		
TC-3	5	11		TC-7	9	12		
TC+3	18	13		TC+7	22	14		
TC-4	6	15		TC-8	10	16		
TC+4	19	17		TC+8	23	18		

#### Remote Terminal Strip (Isothermal Block).

The Horner APG HE693ISOBLK is a remote terminal strip which can be used in conjunction with the HE693THM888. It features an isothermal terminal strip, with integrated AD592 temperature sensor. Connections between the remote terminal strip and the THM888 module are accomplished through a DB25 connector.

Pinouts for the ISOBLK screw terminals, DB25 connector, and THM888 terminal strip are shown in the table above at right. Cabling constructed by the customer connects the ISOBLK's DB25 female connector and the THM888 module's terminal strip.

#### 5 INSTALLATION

#### 5.1 Installation Hints

Special care must be taken with grounded junction sensors to avoid applying a voltage potential to the thermocouple junction.

Extension wire of the proper Thermocouple type must be used. Keep total wire resistance less than  $100\Omega$  to maintain rated accuracy.

Extension wiring should be routed in its own conduit. Shielded, twisted pair extension wiring offers best noise immunity.

If shielded wiring is used, a good earth ground connection is critical. Terminals 19 and/or 20 may be used as the shield ground point.

Short all unused channels to frame ground. (See Figure 5, pins 19 and 20).

For further installation information please go to: <a href="http://www.horner-apg.com/oem/tetrapak.aspx">http://www.horner-apg.com/oem/tetrapak.aspx</a>

### 6 TECHNICAL ASSISTANCE

For manual updates and assistance, contact Technical Support at the following locations:

North America Europe

 Phone
 1-877-665-5666
 Phone
 +353-21-4321-266

 Web
 www.heapg.com
 Web
 www.horner-apg.com